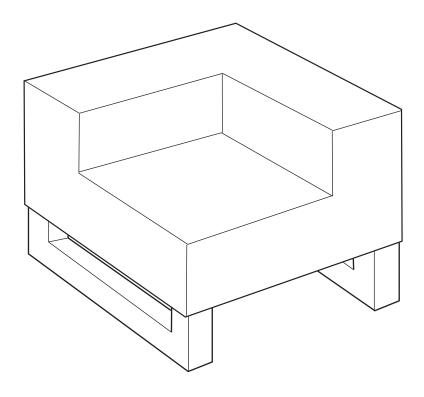
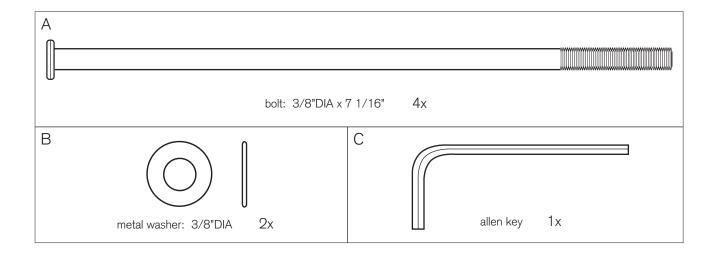
## west elm: upholstered cube chair- corner

assembly instructions



- ! Do not throw away packaging materials until assembly is complete.
- ! Assemble this item on a soft, clean surface, such as cardboard or carpet, to protect the finish.

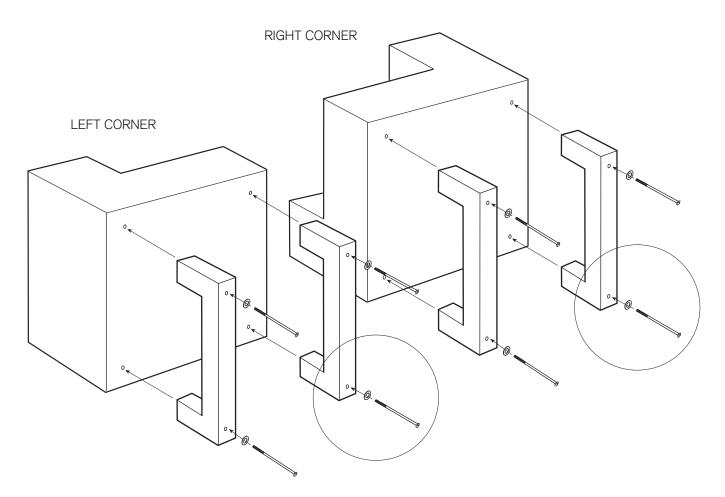


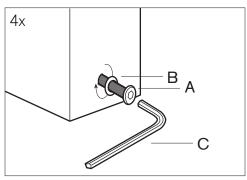
8438236/8438426- 08/06 page 1 of 2

## west elm: upholstered cube chair- corner

assembly instructions

- 1. Set the upholstered seat on its back as shown.
- 2. Align holes on legs with holes on bottom surface of the armchair frame. Attach legs to seat base with bolts (A) and washers (B). Tighten with allen key (C).





## CARE INSTRUCTIONS.

Upholstered seat: Spot clean only. Vacuum or brush with a soft brush regularly, at least once a month. For spills, immediately dab with a towel dampened with club soda or distilled water. To clean, use a commercial dry foam upholstery cleaner. Test any product first on the fabric on the bottom of the seat.

Legs: Wipe with a soft, dry cloth. To protect the finish, avoid the use of all chemicals and household cleaners.

8438236/8438426- 08/06 page 2 of 2