


ASSEMBLY INSTRUCTIONS.

TRIE DINING TABLE LARGE DARK BROWN

VE-1098-20-0



THANK YOU FOR YOUR PURCHASE!

PARTS AND HARDWARE.

PARTS LIST

NO.	DESCRIPTION	IMAGE	Q'TY
P1	TOP		1
P2	LEG		2
P3	STRETCHER		1
P4	T- CLIP		2

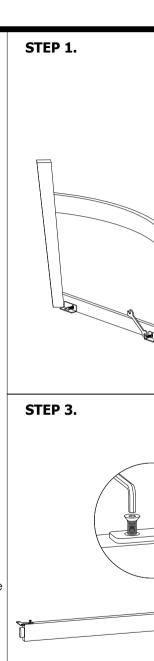
HARDWARES LIST

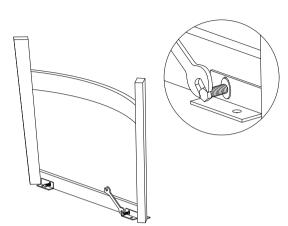
NO.	DESCRIPTION	IMAGE	Q'TY
H1	HEX BOLT 8x20mm	?	16
H2	SPANNER		1
Н3	WASHER	0	16
H4	L-ANGLE		8
H6	ALLEN BOLT 6x20mm	(9)	6
H7	ALLEN KEY 4mm	~	1

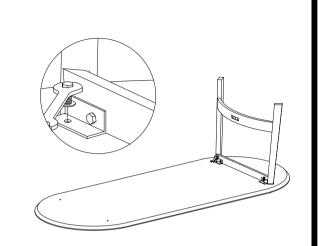
NOTES.

Thank you for purchasing this quality product! Be sure to check all packing material carefully for small part that may have come loose inside the carton during shipping.

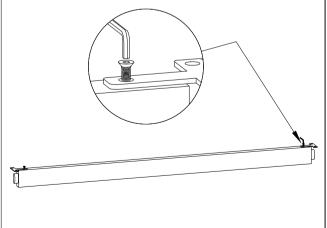
CAUTION: The item is heavy, assembly should be performed by two people.











STEP 4.

STEP 2.

